Rio Rancho Area Economy Dashboard

1. Rio Rancho Single Family Housing Permit Monthly Averages and 2013 YTD

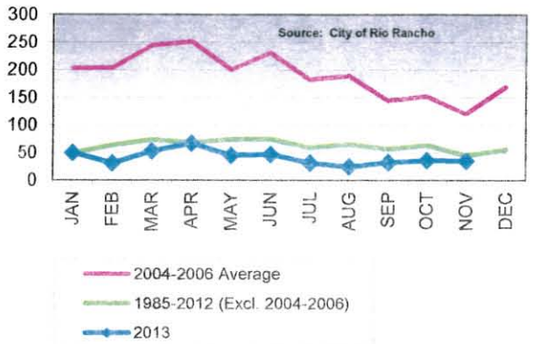

2. Monthly Unemployment Rate As of November 2013

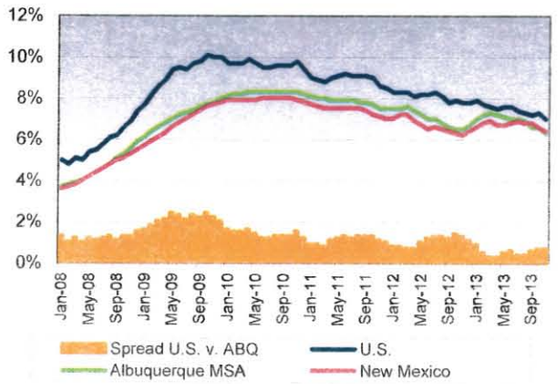

3. Changing GRT Composition (General Fund) through December 2013

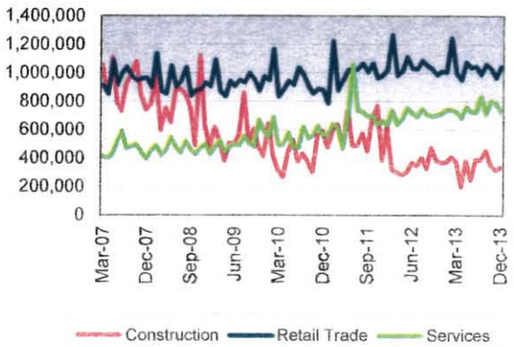

4. Rio Rancho Foreclosure-Related Activity As of November 2013

Source: RealtyTrac. **CAUTION:** For indicative purposes only. Actual data points no longer available, estimates used starting in February 2013 based on viewing graph on website

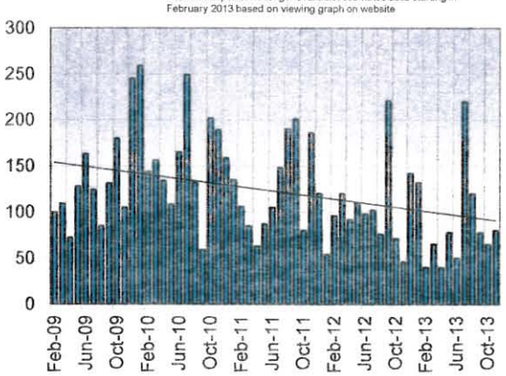

5. Foreclosure Geographical Comparison for Rio Rancho, NM As of November 2013

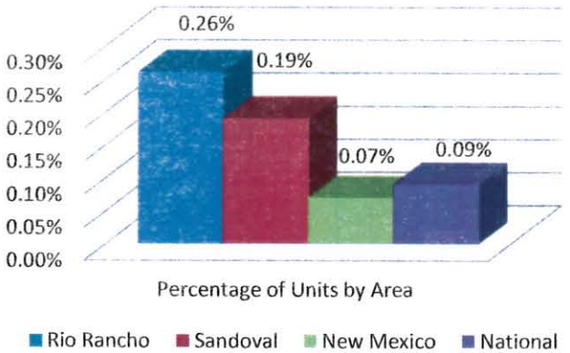

6. FY14 Year to Date General Fund Revenue As of November 30, 2013



12/26/2013